

View this machine and more at: <u>https://www.thesewingstudio.co.uk</u>

## Stitch overview Utility stitches

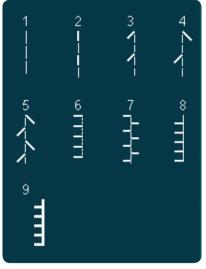
| Stitch   | Stitch number | Name   | Description  |
|--|---------------|--|--|
|  | 1.1.1         | Straight stitch                              | For seaming and topstitching. Select from 37 different needle positions.<br>Note: This stitch makes a stronger tie-off than stitch 2.1.1.                                |
|  | 1.1.2         | Stretch triple straight stitch               | Reinforced seam. Topstitching.   |
| ↑  | 1.1.3         | Straight stitch reverse                      | Sew continuous reverse with strong tie-off.  |
|  | 1.1.4         | Basting stitch                               | Single stitch used for basting. Touch foot control to sew one stitch.<br>Move fabric manually to desired position and touch foot control<br>again to sew another stitch. |
| $\sim$   | 1.1.5         | Zigzag stitch                                | Reinforce seams, clean finish, stretch sewing, lace insertion.   |
|  | 1.1.6         | Zigzag stitch, right or left needle position | Reinforce seams, clean finish, stretch sewing.   |
| NNNN   | 1.1.7         | Z-zigzag stitch                              | Applique, couching, eyelets.   |
| \$   | 1.1.8         | Stretch triple zigzag stitch                 | Elastic stitch for decorative hems or topstitching.  |
| $\leq$   | 1.1.9         | Three-step zigzag<br>stitch                  | Sewing elastic, darning, patching.   |
| $\leq$   | 1.1.10        | Elastic stitch                               | Sewing elastic, darning, patching.   |
| \$   | 1.1.11        | Triple stretch stitch                        | Sewing elastic, darning, patching and decorative sewing.   |
|  | 1.1.12        | Honeycomb stitch                             | Decorative stitch for stretch fabrics and hems. Also used with elastic thread in the bobbin.   |
|  | 1.1.13        | Bridging stitch                              | Joining fabrics and quilt batting, decorative stitch for quilting, hemstitching.   |
| $\gamma^{\Lambda}\gamma^{\Lambda}\gamma^{\Lambda}$ | 1.1.14        | Foundation elastic stitch                    | Joining stitch for undergarments, terry cloth, leather, bulky fabrics where overlapping the seams.   |
|  | 1.1.15        | Crosshem stitch                              | Elastic decorative hem for stretch fabrics.  |
| V  | 1.1.16        | Blindhem stitch                              | Sewing blindhems on woven fabrics.   |
| V  | 1.1.17        | Elastic blindhem stitch                      | Sewing blindhems on stretch fabrics.   |
|  | 1.1.18        | Stretch tricot stitch                        | Sewing seams on stretch fabrics.   |

|          | 1.2.1  | Closed overlock                         | Seam and overcast stretch fabrics in one step.                          |
|----------|--------|---|---|
|          | 1.2.2  | Closed overlock                         | Seam and overcast in one step.  |
| प्रतप्र  | 1.2.3  | Closed overlock                         | Seam and overcast in one step with reinforced edge.                     |
| E=       | 1.2.4  | Elastic overcast                        | Seam and overcast stretch fabrics in one step.                          |
| //////   | 1.2.5  | Standard overcast                       | Seam and overcast stretch fabrics in one step with reinforced edge.     |
| []]]]    | 1.2.6  | Overlock                                | Seam and overcast stretch fabrics in one step.                          |
| MM       | 1.2.7  | Closed overlock                         | Seam and overcast in one step, patch, hem.                              |
|          | 1.2.8  | Stretch knit overlock                   | Seam and overcast stretch fabrics in one step.                          |
|          | 1.2.9  | Reinforced overlock                     | Seam and overcast stretch fabrics in one step and reinforce.            |
|          | 1.2.10 | Finished edge overlock                  | Seam and overcast stretch fabrics in one step with reinforced edge.     |
|          | 1.2.11 | Mock cover hem                          | Create the look of a serger cover hem for stretch fabrics.              |
| TITITI   | 1.2.12 | Open overlock<br>blindhem               | Create decorative overlock blindhem for woven fabrics.                  |
|          | 1.2.13 | Closed overlock<br>blindhem             | Create decorative overlock blindhem for stretch fabrics.                |
|          | 1.3.1  | Linen buttonhole                        | Buttonhole for blouses, shirts and linen.                               |
|          | 1.3.2  | Standard buttonhole                     | Basic buttonhole for blouses, shirts and jackets. Also for pillowcases. |
|          | 1.3.3  | Rounded buttonhole with pointed tack    | Buttonhole for garments.  |
|          | 1.3.4  | Rounded buttonhole with lengthwise tack | Buttonhole for garments.  |
|          | 1.3.5  | Rounded buttonhole with crosswise tack  | Buttonhole for garments.  |
| <b>İ</b> | 1.3.6  | Eyelet buttonhole with pointed tack     | Tailors buttonhole or decorative buttonhole.                            |
| Ū        | 1.3.7  | Eyelet buttonhole with lengthwise tack  | Tailors buttonhole for jackets and trousers.                            |
|          | 1.3.8  | Rounded buttonhole                      | Buttonhole for light garments or jackets.                               |

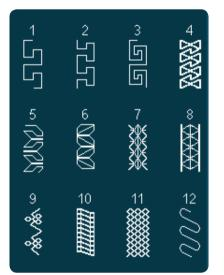
1:13

| -                   | 1.3.9  | Decorative buttonhole with triangle tack          | Decorative buttonhole.                                    |
|---------------------|--------|---|---|
|                     | 1.3.10 | Stretch buttonhole                                | Buttonhole for stretch fabrics.                           |
|                     | 1.3.11 | Cross stitch buttonhole                           | Decorative buttonhole.                                    |
|                     | 1.3.12 | Decorative buttonhole                             | Decorative buttonhole.                                    |
|                     | 1.3.13 | Professional eyelet<br>buttonhole                 | Professional tailors buttonhole for jackets and trousers. |
| I                   | 1.3.14 | Decorative eyelet<br>buttonhole                   | Decorative buttonhole for jackets.                        |
|                     | 1.3.15 | Heirloom round<br>buttonhole with<br>pointed tack | Decorative heirloom buttonhole.                           |
| $\bigcirc \bigcirc$ | 1.3.16 | Button sewing                                     | Sew on buttons or tacking.                                |
|                     | 1.3.17 | Bound buttonhole                                  | Foundation stitch for bound buttonhole.                   |
| ¢                   | 1.4.1  | Eyelet  | Heirloom sewing decorative trim.                          |
|                     | 1.4.2  | Decorative eyelet                                 | Heirloom sewing decorative trim.                          |
| Å                   | 1.4.3  | Decorative eyelet                                 | Heirloom sewing decorative trim.                          |
|                     | 1.4.4  | Decorative eyelet                                 | Heirloom sewing decorative trim.                          |
|                     | 1.5.1  | Programmable darning stitch                       | Darning holes or damaged fabric.                          |
|                     | 1.5.2  | Programmable<br>reinforced darning<br>stitch      | Reinforced darning holes or damaged fabric.               |
|                     | 1.5.3  | Bartack   | Automatically reinforce seams and pockets.                |
|                     | 1.5.4  | Denim bartack                                     | Automatically reinforce seams and pockets decoratively.   |
|                     | 1.5.5  | Decorative bartack                                | Automatically reinforce seams and pockets decoratively.   |
| X                   | 1.5.6  | Cross bartack                                     | Automatically reinforce seams and pockets.                |
| ×.                  | 1.5.7  | Decorative tack                                   | Automatically decorative topper for seams and pockets.    |


## **Decorative stitches**



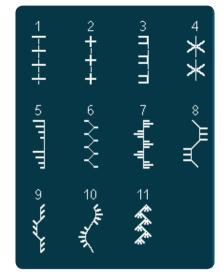
2.1 Quilt stitches -Handlook stitches



2.4 Quilt stitches -Crazy patch stitches



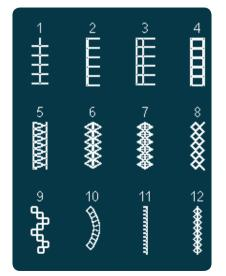
3.1 Needle art stitches -Cross stitches




2.2 Quilt stitches -Antique quilt stitches




2.4 Quilt stitches -Crazy patch stitches




3.2 Needle art stitches -Hemstitches



2.3 Quilt stitches -Stippling stitches




3.1 Needle art stitches -Cross stitches




3.3 Needle art stitches -Antique hand embroidery stitches



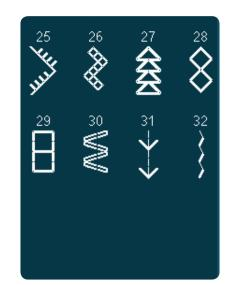
3.3 Needle art stitches -Antique hand embroidery stitches



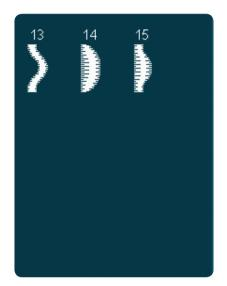
4.1 Decorative stitches -Scallop edges




4.2 Decorative stitches -Satin stitches




3.3 Needle art stitches -Antique hand embroidery stitches




4.1 Decorative stitches -Scallop edges



4.3 Decorative stitches -Leaves and flowers




3.4 Needle art stitches -Smocking stitches




4.2 Decorative stitches -Satin stitches



4.3 Decorative stitches -Leaves and flowers



4.3 Decorative stitches -Leaves and flowers



4.4 Decorative stitches -Art stitches




4.5 Decorative stitches -Ornamental stitches




4.4 Decorative stitches -Art stitches



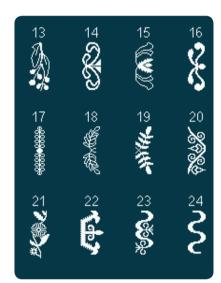
4.5 Decorative stitches -Ornamental stitches



4.6 Decorative stitches -Bows and hearts




4.4 Decorative stitches -Art stitches



4.5 Decorative stitches -Ornamental stitches



4.6 Decorative stitches -Bows and hearts



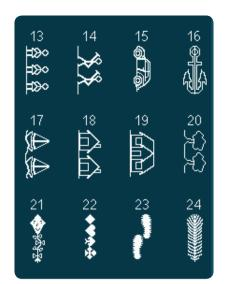
4.7 Decorative stitches -Fun stitches




4.8 Decorative stitches - Borders




5.2 Maxi stitches -Leaves and flowers




4.7 Decorative stitches -Fun stitches




4.8 Decorative stitches - Borders



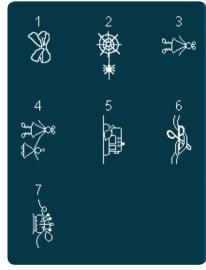
5.3 Maxi stitches -Art stitches



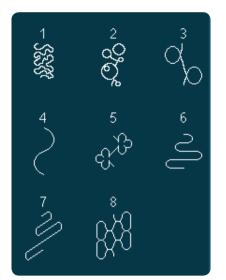
4.7 Decorative stitches -Fun stitches




5.1 Maxi stitches -Scallop and satin stitches




5.4 Maxi stitches -Fun stitches




5.5 Maxi stitches -Stippling stitches



5.6 Monogram




6.1 Sewing techniques -Optional feet stitches




5.6 Monogram



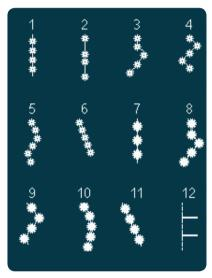
5.6 Monogram



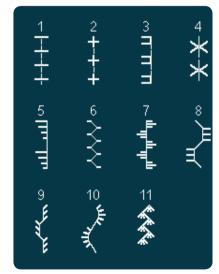
6.1 Sewing techniques -Optional feet stitches



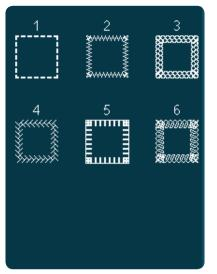
5.6 Monogram




6.1 Sewing techniques -Optional feet stitches



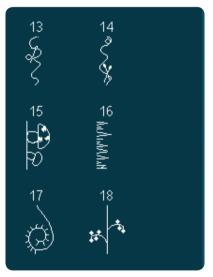
6.2 Sewing techniques -Handlook quilt stitches




6.3 Sewing techniques -Four direction stitches




6.4 Sewing techniques -Stacking stitches




6.4 Sewing techniques -Stacking stitches



6.4 Sewing techniques -Stacking stitches



6.4 Sewing techniques -Stacking stitches



6.5 Sewing techniques -Ribbon stitches